

I²C-Bus Programmable Crystal Oscillator (SPXO)

Output: LV-PECL

SG-8506CA

Frequency range
Supply voltage
: 50 MHz to 800 MHz
: 2.5 V to 3.3 V

• External dimensions : 7.0 × 5.0 × 1.5 mm (8 pins)

Features

- User-specified one startup frequency, 7-bit I²C
- User Programming: I2C Interface
- High frequency fundamental tone crystal, Low jitter PLL technology
- Available field oscillator programmer "SG-Writer II"

Application

OTN, BTS, Test Instrument
 *The I2C-Bus is a trademark of

NXP Semiconductors

Pb Free



Product Number X1G005031xxxx00





Specifications (characteristics)

Item	Symbol	Specifications	Conditions / Remarks		
Output frequency range	fo	50 MHz to 800 MHz	It can be changed by I ² C		
Supply voltage	V _{cc}	2.5 V - 0.125 V to 3.3 V + 0.33 V	-		
Storage temperature	T_stg	-55 °C to +125 °C	Store as bare product after packing		
Operating temperature	T_use	-40 °C to +85 °C	-		
*4	£ 4-1	K : ±31.5 × 10 ⁻⁶	Customized Product (Option)		
Frequency tolerance *1	f_tol	L: ±50 × 10 ⁻⁶			
Current consumption	I _{cc}	90 mA Max.	OE Active, L_ECL=50 Ω		
Disable summent		40 mA Max.	OE Inactive, Output Standby: Hi-Z mode		
Disable current	I_dis	70 mA Max.	OE Inactive, Output Standby: Fix mode		
Symmetry	SYM	45 % to 55 %	At outputs crossing point		
Out out out to an	V _{OH}	Vcc - 1.025 V Min.	DO also and desirable		
Output voltage	V _{OL}	Vcc - 1.62 V Max.	DC characteristics		
Output load condition	L_ECL	50 Ω	Termination to Vcc - 2.0 V		
In a set of the sec	V _{IH}	70% Vcc Min.	05.0041001		
Input voltage	V _{IL}	30% Vcc Max.	OE, SDA and SCL		
Rise time / Fall time	tr / tf	400 ps Max.	Between 20% and 80% of (Von - Vol)		
Start-up time	t_str	10 ms Max.	Time at minimum supply voltage to be 0 s		
Setting time for frequency change	t _{SET1}	1.5 ms Max.	From setting NEW FREQ bit to output new frequency		

^{*1} Frequency tolerance includes initial frequency tolerance, temperature variation, supply voltage change, reflow drift and 10 years aging at +25 °C.

- ① Model, ② Package type,
- ⑤ Power-on default output frequency (50 ~ 800 MHz), ⑥ I²C slave address, ⑤ Internal crystal frequency,
- ® Output enable pin Polarity, ② Supply voltage/Output format, ® Frequency tolerance/Operating temperature, ⑨ Output standby type

(5)	⑤ Internal crystal				
	frequency				
Α	114.1444 MHz				

© Output enable pin Polarity				
P Active High				
Q	Active Low			

Supply voltage/ Output format			
	2.5 V ~ 3.3 V/LVPECL		

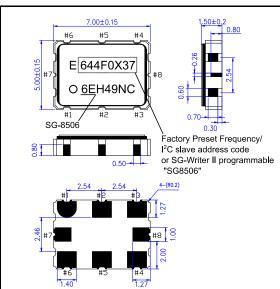
® F	® Frequency tolerance/			
Operating temperature				
K	±31.5 × 10 ⁻⁶ /-40 to +85 °C			
L	±50 × 10 ⁻⁶ /-40 to +85 °C			

Output standby type			
F	Fix (OUT="L", OUTN="H")		
7	High-7		

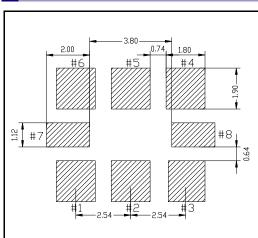
External dimensions

(Unit: mm)

Footprint (Recommended) (Unit: mm)



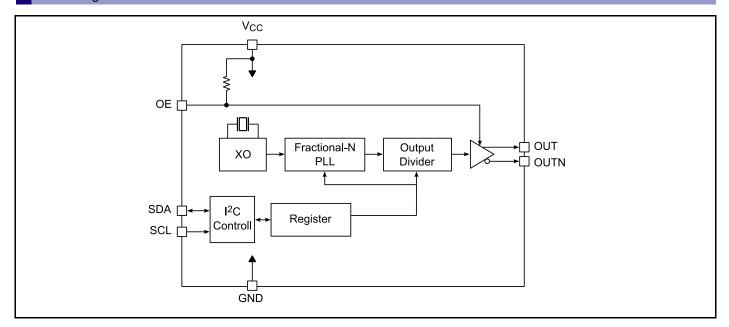
Pin	Connection			
1	NC			
2	OE			
3	GND			
4	OUT			
5	OUTN			
6	Vcc			
7	SDA			
8	SCL			



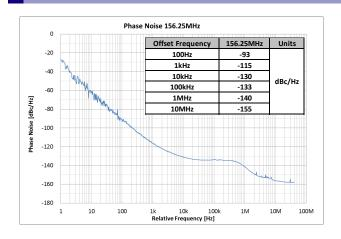
In order to achieve optimum jitter performance, it is recommended that the capacitor (0.1 μF + 10 $\mu F)$ between V_{CC} and GND pin should be placed as close to the V_{CC} pin as possible.

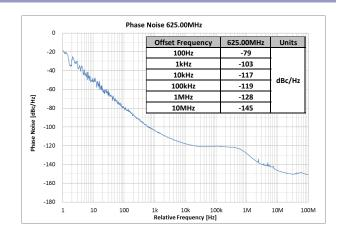


Block diagram



Phase Noise





Phase Jitter

	Offset Frequency	100.00 MHz	125.00 MHz	156.25 MHz	250.00 MHz	312.50 MHz	500.00 MHz	625.00 MHz
Phase jitter *2 Typ.	12 kHz to 20 MHz	0.31 ps	0.30 ps	0.26 ps	0.26 ps	0.29 ps	0.28 ps	0.29 ps

^{*2} In order to achieve optimum jitter performance, it is recommended that the capacitor (0.1 μF + 10 μF) between V_{CC} and GND pin should be placed as close to the V_{CC} pin as possible.

PROMOTION OF ENVIRONMENTAL MANAGEMENT SYSTEM CONFORMING TO INTERNATIONAL STANDARDS

At Seiko Epson, all environmental initiatives operate under the Plan-Do-Check-Action (PDCA) cycle designed to achieve continuous improvements. The environmental management system (EMS) operates under the ISO 14001 environmental management standard.

All of our major manufacturing and non-manufacturing sites, in Japan and overseas, completed the acquisition of ISO 14001 certification.

ISO 14000 is an international standard for environmental management that was established by the International Standards Organization in 1996 against the background of growing concern regarding global warming, destruction of the ozone layer, and global deforestation.

WORKING FOR HIGH QUALITY

In order provide high quality and reliable products and services than meet customer needs, Seiko Epson made early efforts towards obtaining ISO9000 series certification and has acquired ISO9001 for all business establishments in Japan and abroad. We have also acquired IATF 16949 certification that is requested strongly by major automotive manufacturers as standard.

IATF 16949 is the international standard that added the sector-specific supplemental requirements for automotive industry based on ISO9001.

Explanation of the mark that are using it for the catalog



►Pb free.



► Complies with EU RoHS directive.

*About the products without the Pb-free mark.

Contains Pb in products exempted by EU RoHS directive.





▶ Designed for automotive applications such as Car Multimedia, Body Electronics, Remote Keyless Entry etc.



▶ Designed for automotive applications related to driving safety (Engine Control Unit, Air Bag, ESC etc).

- 1. The content of this document is subject to change without notice. Before purchasing or using Epson products, please contact with sales representative of Seiko Epson Corporation ("Epson") for the latest information and be always sure to check the latest information published on Epson's official web sites and resources.
- 2. This document may not be copied, reproduced, or used for any other purposes, in whole or in part, without Epson's prior consent.
- 3. Information provided in this document including, but not limited to application circuits, programs and usage, is for reference purpose only. Epson makes no guarantees against any infringements or damages to any third parties' intellectual property rights or any other rights resulting from the information. This document does not grant you any licenses, any intellectual property rights or any other rights with respect to Epson products owned by Epson or any third parties.
- 4. Using Epson products, you shall be responsible for safe design in your products; that is, your hardware, software, and/or systems shall be designed enough to prevent any critical harm or damages to life, health or property, even if any malfunction or failure might be caused by Epson products. In designing your products with Epson products, please be sure to check and comply with the latest information regarding Epson products (including, but not limited to this document, specifications, data sheets, manuals, and Epson's web site). Using technical contents such as product data, graphic and chart, and technical information, including programs, algorithms and application circuit examples under this document, you shall evaluate your products thoroughly both in stand-alone basis and within your overall systems. You shall be solely responsible for deciding whether to adopt/use Epson products with your products.
- 5. Epson has prepared this document carefully to be accurate and dependable, but Epson does not guarantee that the information is always accurate and complete. Epson assumes no responsibility for any damages you incurred due to any misinformation in this document.
- 6. No dismantling, analysis, reverse engineering, modification, alteration, adaptation, reproduction, etc., of Epson products is allowed.
- 7. Epson products have been designed, developed and manufactured to be used in general electronic applications and specifically designated applications ("Anticipated Purpose"). Epson products are NOT intended for any use beyond the Anticipated Purpose that requires particular quality or extremely high reliability in order to refrain from causing any malfunction or failure leading to critical harm to life and health, serious property damage, or severe impact on society, including, but not limited to listed below ("Specific Purpose"). Therefore, you are strongly advised to use Epson products only for the Anticipated Purpose. Should you desire to purchase and use Epson products for Specific Purpose, Epson makes no warranty and disclaims with respect to Epson products, whether express or implied, including without limitation any implied warranty of merchantability or fitness for any Specific Purpose. Please be sure to contact our sales representative in advance, if you desire Epson products for Specific Purpose:

Space equipment (artificial satellites, rockets, etc.)/ Transportation vehicles and their control equipment (automobiles, aircraft, trains, ships, etc.) / Medical equipment/ Relay equipment to be placed on sea floor/ Power station control equipment / Disaster or crime prevention equipment/Traffic control equipment/ Financial equipment

Other applications requiring similar levels of reliability as the above

- 8. Epson products listed in this document and our associated technologies shall not be used in any equipment or systems that laws and regulations in Japan or any other countries prohibit to manufacture, use or sell. Furthermore, Epson products and our associated technologies shall not be used for the purposes of military weapons development (e.g. mass destruction weapons), military use, or any other military applications. If exporting Epson products or our associated technologies, please be sure to comply with the Foreign Exchange and Foreign Trade Control Act in Japan, Export Administration Regulations in the U.S.A (EAR) and other export-related laws and regulations in Japan and any other countries and to follow their required procedures.
- 9. Epson assumes no responsibility for any damages (whether direct or indirect) caused by or in relation with your non-compliance with the terms and conditions in this document or for any damages (whether direct or indirect) incurred by any third party that you give, transfer or assign Epson products.
- 10. For more details or other concerns about this document, please contact our sales representative.
- 11. Company names and product names listed in this document are trademarks or registered trademarks of their respective companies.