

Surge arrester

3-electrode arrester

Series/Type: T90-A230XSMD Ordering code: B88069X6680T902

Date: 2017-09-22

Version: 10

© EPCOS AG 2017. Reproduction, publication and dissemination of this publication, enclosures hereto and the information contained therein without EPCOS' prior express consent is prohibited.

EPCOS AG is a TDK Group Company.



Surge arrester B88069X6680T902

3-electrode arrester T90-A230XSMD

Features

- Very small size
- Fast response time
- High current rating
- Stable performance over life
- Very low capacitance
- High insulation resistance
- Excellent SMD handling
- RoHS-compatible

Applications

- Line protection
- Station protection
- Base stations

Electrical specifications

| DC spark-over voltag | 230 | V | | |
|---|--|---------------------------------------|-----------------|-----------|
| Tolerance | | | ±20 | % |
| Min. | | | 184 | V |
| Max. | 276 | V | | |
| Impulse spark-over v | oltage 3) | | | |
| at 100 V/µs | - for 99% of meas | sured values | < 600 | V |
| | typical values of | distribution | < 550 | V |
| at 1 kV/µs | - for 99% of measured values | | < 700 | V |
| | typical values of distribution | | < 650 | V |
| Service life | | | | |
| 10 operations | | 50 Hz; 1 s ⁴⁾ | 10 | Α |
| 1 operation | n | 50 Hz; 0.18 s (9 cycl.) ⁴⁾ | 10 | Α |
| 10 operations $[5 \times (+) \& 5 \times (-)]$ 8/20 µs 4) | | | 10 | kA |
| 5 operations $10/250 \mu s^{4)}$ | | | 2 | kA |
| 2 operations 10/350 µs ⁴⁾ | | | 2.5 | kA |
| 300 operations (+/– alternating) 10/1000 μs ⁴⁾ | | | 200 | А |
| DC holdover voltage | 5) | | | |
| at 52 V_{DC} / 260 Ω | | | < 150 | ms |
| at 80 $V_{DC}/$ 330 Ω | | | < 150 | ms |
| at 135 V_{DC} / 1300 Ω | | | < 150 | ms |
| Insulation resistance at 100 V _{DC} 3) | | | > 1 | $G\Omega$ |
| Capacitance at 1 MHz ³⁾ | | | < 1.5 | pF |
| Transverse delay time 5) | | | < 0.2 | μs |
| Arc voltage at 1 A | | | ~ 10 | V |
| Glow to arc transition | < 1 | Α | | |
| Glow voltage at 0.1 A | | | ~ 60 | V |
| Weight | | | ~ 1.2 | g |
| Operation and storage temperature | | | -40 +125 | °C |
| Climatic category (IEC 60068-1) | | | 40/125/21 | |
| Continued on next page | | | | |

Continued on next page

PPD AB PD / PPD AB PM Version: 10 / 2017-09-22



Surge arrester B88069X6680T902
3-electrode arrester T90-A230XSMD

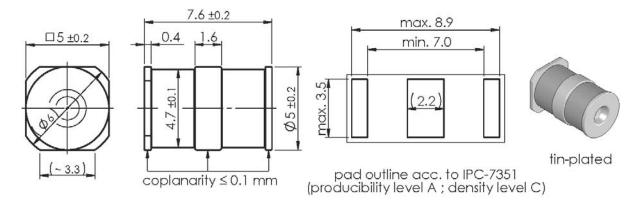
Marking, blue negative EPCOS

| Marking, blue negative | 230 YY O 230 - Nominal voltage YY - Year of production O - Non radioactive |
|------------------------|--|
| Certifications | UL 497B (E163070) |

¹⁾ At delivery AQL 0.65 level II, DIN ISO 2859

Terms in accordance with ITU-T Rec. K.12 and IEC 61643-311.

Dimensional drawing in mm



²⁾ In ionized mode

³⁾ Tip or ring electrode to center electrode

⁴⁾ Total current through center electrode, half value through tip respectively ring electrode.

⁵⁾ Test according to ITU-T Rec. K.12



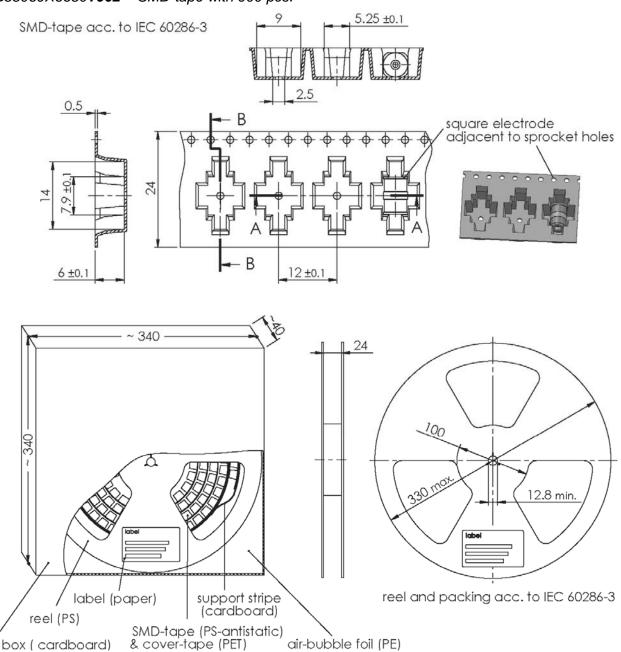
Surge arrester B88069X6680T902

3-electrode arrester

T90-A230XSMD

Ordering code and packing advice

B88069X6680**T902** = SMD-tape with 900 pcs.





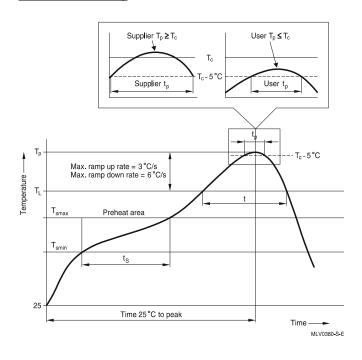
Surge arrester B88069X6680T902

3-electrode arrester

T90-A230XSMD

Soldering parameter

Reflow soldering



| Reflow profile features | | Sn- Pb eutectic assembly | Pb-free assembly |
|--|--|------------------------------|------------------------------|
| Preheat and soak - Temperature min - Temperature max - Time | T_{smin} T_{smax} t_{smin} to t_{smax} | 100 °C 150 °C 60 120 s | 150 °C 200 °C 60 180 s |
| Average ramp-up rate | T _{smax} to T _p | max. 3 °C/ s | max. 3 °C/ s |
| Liquidous temperature Time at liquidous | T _L | 183 °C 60 150 s | 217 °C 60 150 s |
| Peak package body temperature *, Classification temperature ** | T _p , T _C | 220 235 °C ** | 245 260 °C ** |
| Time (t _p) ** within 5 °C of the specified classification temperature (T _C) | | 20 s *** | 30 s *** |
| Average ramp-down rate | T _p to T _{smax} | max. 6 °C/ s | max. 6 °C/ s |
| Time 25 °C to peak temperature | | max. 6 min | max. 8 min |

- Tolerance for peak profile temperature (T_p) is defined as a supplier minimum and a user maximum.
- * = For details please refer to JEDEC J-STD-020D.
- *** = Tolerance for time at peak profile temperature (t_{p}) is defined as a supplier minimum and a user maximum.

Surface mounted components (SMD) may exhibit a temporary increase in the DC spark-over voltage after the solder reflow process. The components will recover within 24 hours. There is no quality defect nor change in protection levels during the temporary change in DC spark-over voltage.

Cautions and warnings

- Do not operate surge arresters in power supply networks, whose maximum operating voltage exceeds the minimum spark-over voltage of the surge arresters.
- Surge arresters may become hot in the event of longer periods of current stress (burn risk). In the event of overload the connectors may fail or the component may be destroyed.
- Surge arresters must be handled with care and must not be dropped.
- Do not continue to use damaged surge arresters.
- The shown SMD pad dimensions represent a safe way to mount the arrester and are a recommendation of the manufacturer. During the reflow process it must be assured that no solder material reduces the insulation distance between the pads below the arrester.
- SMD surge arresters should be soldered within 24 month after shipment.

Display of ordering codes for EPCOS products

The ordering code for one and the same EPCOS product can be represented differently in data sheets, data books, other publications, on the EPCOS website, or in order-related documents such as shipping notes, order confirmations and product labels. The varying representations of the ordering codes are due to different processes employed and do not affect the specifications of the respective products. Detailed information can be found on the Internet under www.epcos.com/orderingcodes

PPD AB PD / PPD AB PM Version: 10 / 2017-09-22



Important notes

The following applies to all products named in this publication:

- 1. Some parts of this publication contain statements about the suitability of our products for certain areas of application. These statements are based on our knowledge of typical requirements that are often placed on our products in the areas of application concerned. We nevertheless expressly point out that such statements cannot be regarded as binding statements about the suitability of our products for a particular customer application. As a rule we are either unfamiliar with individual customer applications or less familiar with them than the customers themselves. For these reasons, it is always ultimately incumbent on the customer to check and decide whether a product with the properties described in the product specification is suitable for use in a particular customer application.
- 2. We also point out that in individual cases, a malfunction of electronic components or failure before the end of their usual service life cannot be completely ruled out in the current state of the art, even if they are operated as specified. In customer applications requiring a very high level of operational safety and especially in customer applications in which the malfunction or failure of an electronic component could endanger human life or health (e.g. in accident prevention or life-saving systems), it must therefore be ensured by means of suitable design of the customer application or other action taken by the customer (e.g. installation of protective circuitry or redundancy) that no injury or damage is sustained by third parties in the event of malfunction or failure of an electronic component.
- 3. The warnings, cautions and product-specific notes must be observed.
- 4. In order to satisfy certain technical requirements, some of the products described in this publication may contain substances subject to restrictions in certain jurisdictions (e.g. because they are classed as hazardous). Useful information on this will be found in our Material Data Sheets on the Internet (www.tdk-electronics.tdk.com/material). Should you have any more detailed questions, please contact our sales offices.
- 5. We constantly strive to improve our products. Consequently, the products described in this publication may change from time to time. The same is true of the corresponding product specifications. Please check therefore to what extent product descriptions and specifications contained in this publication are still applicable before or when you place an order.
 - We also **reserve the right to discontinue production and delivery of products**. Consequently, we cannot guarantee that all products named in this publication will always be available. The aforementioned does not apply in the case of individual agreements deviating from the foregoing for customer-specific products.
- 6. Unless otherwise agreed in individual contracts, all orders are subject to our General Terms and Conditions of Supply.
- 7. Our manufacturing sites serving the automotive business apply the IATF 16949 standard. The IATF certifications confirm our compliance with requirements regarding the quality management system in the automotive industry. Referring to customer requirements and customer specific requirements ("CSR") TDK always has and will continue to have the policy of respecting individual agreements. Even if IATF 16949 may appear to support the acceptance of unilateral requirements, we hereby like to emphasize that only requirements mutually agreed upon can and will be implemented in our Quality Management System. For clarification purposes we like to point out that obligations from IATF 16949 shall only become legally binding if individually agreed upon.
- 8. The trade names EPCOS, CeraCharge, CeraDiode, CeraLink, CeraPad, CeraPlas, CSMP, CTVS, DeltaCap, DigiSiMic, ExoCore, FilterCap, FormFit, LeaXield, MiniBlue, MiniCell, MKD, MKK, MotorCap, PCC, PhaseCap, PhaseCube, PhaseMod, PhiCap, PowerHap, PQSine, PQvar, SIFERRIT, SIFI, SIKOREL, SilverCap, SIMDAD, SiMic, SIMID, SineFormer, SIOV, ThermoFuse, WindCap are trademarks registered or pending in Europe and in other countries. Further information will be found on the Internet at www.tdk-electronics.tdk.com/trademarks.

Release 2018-10