BDHH Series



The BDHH Series is designed specifically to enhance both PFM and PWM application performance.Q(Rac) value at light load and the RDC value at heavy load are both exceptional. Furthermore, the saturated current performance is also optimal, helping to reduce the ripple current and enhance the efficiency.

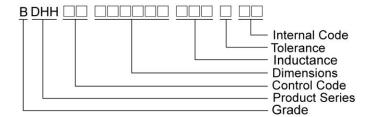
Features

- RoHS, Halogen Free and REACH Compliance
- High Efficiency
- Excellent Q, RDC and saturation current

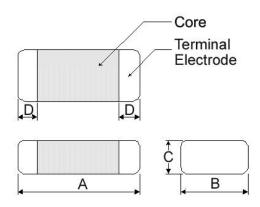
Applications

- Smartphones, tablets and wearable devices
- HDD, SSD and PC peripheral devices
- DSC, camcorders
- PND
- DC/DC converters

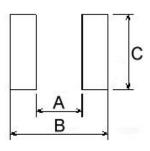
Product Identification



Shape and Dimensions



Recommended Pattern



Dimensions in mm

Difficusions in film				
TYPE	Α	В	С	D
BDHH00201208	2.0±0.2	1.25±0.2	0.8Max	0.5±0.3
BDHH00201608	2.0±0.2	1.60±0.2	0.8Max	0.5±0.3
BDHH00252010	2.5±0.2	2.00±0.2	1.0Max	0.6±0.3

Dimensions in mm

TVDE			
TYPE	Α	В	
BDHH00201208	0.8	2.4	1.45
BDHH00201608	0.7	2.3	1.8
BDHH00252010	1.2	2.8	2.3



Molding Power Inductors - BDHH Series

Electrical Characteristics

Part Number	Inductance (uH)	Tolerance (±%)	Test Frequency (MHz)	RDC(m Ω) Max(Typ.)	Isat(A) Max(Typ.)	Irms(A) Max(Typ.)
BDHH00201208R47ME1	0.47	20	2	35(31)	3.9(4.3)	3.5(3.7)

Note: When ordering, please specify tolerance code. Tolerance: M=±20%

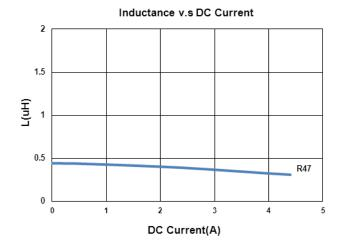
- Operating temperature range 40°C ~ 125°C(Including self temperature rise)
- Isat for Inductance drop 30% from its value without current
- Irms for a 40^oC temperature rise from 25^oC ambient with current
- Rated current: Isat or Irms, whichever is smaller
- Absolute maximum voltage 20VDC
- Measure Equipment :

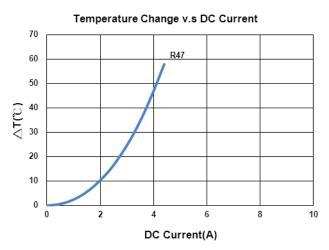
L: Agilent E4991/HP4286A+16197A (or equivalent), 2MHz 0.2V

RDC: CHEN HWA502BC/HP4338B (or equivalent)
Isat: Agilent E4980A+HP42841A (or equivalent)

Irms: Agilent 6641 SYSTEM DC POWER SUPPLY (or equivalent)

Test Instruments: E4991A Impedance / Material Analyzer





Molding Power Inductors – BDHH Series

Electrical Characteristics

Part Number	Inductance (uH)	Tolerance (±%)	Test Frequency (MHz)	RDC(m Ω) Max(Typ.)	Isat(A) Max(Typ.)	Irms(A) Max(Typ.)
BDHH00201608R47ME1	0.47	20	2	24(21.5)	4.7(4.8)	4.0(4.1)

Note: When ordering, please specify tolerance code. Tolerance: M=±20%

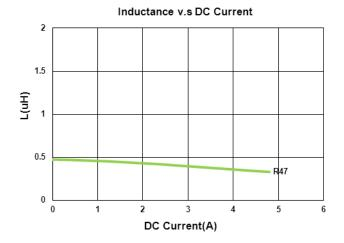
- Operating temperature range 40°C ~ 125°C(Including self temperature rise)
- Isat for Inductance drop 30% from its value without current
- Irms for a 40°C temperature rise from 25°C ambient with current
- Rated current: Isat or Irms, whichever is smaller
- Absolute maximum voltage 20VDC
- Measure Equipment :

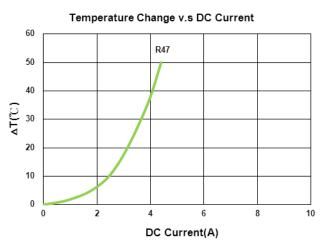
L: Agilent E4991/HP4286A+16197A (or equivalent), 2MHz 0.2V

RDC: CHEN HWA502BC/HP4338B (or equivalent)
Isat: Agilent E4980A+HP42841A (or equivalent)

Irms: Agilent 6641 SYSTEM DC POWER SUPPLY (or equivalent)

Test Instruments: E4991A Impedance / Material Analyzer





Molding Power Inductors – BDHH Series

Electrical Characteristics

Part Number	Inductance (uH)	Tolerance (±%)	Test Frequency (MHz)	RDC(m Ω) Max(Typ.)	Isat(A) Max(Typ.)	Irms(A) Max(Typ.)
BDHH002520101R0ME1	1.0	20	2	30(25)	4.7(5.0)	4.2(4.4)

Note: When ordering, please specify tolerance code. Tolerance: M=±20%

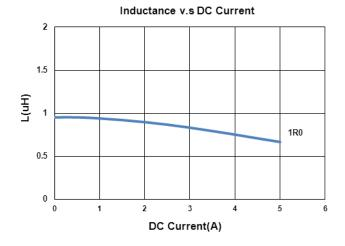
- Operating temperature range 40°C ~ 125°C(Including self temperature rise)
- Isat for Inductance drop 30% from its value without current
- Irms for a 40^oC temperature rise from 25^oC ambient with current
- Rated current: Isat or Irms, whichever is smaller
- Absolute maximum voltage 20VDC
- Measure Equipment :

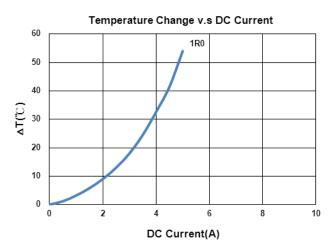
L: Agilent E4991/HP4286A+16197A (or equivalent), 2MHz 0.2V

RDC: CHEN HWA502BC/HP4338B (or equivalent)
Isat: Agilent E4980A+HP42841A (or equivalent)

Irms: Agilent 6641 SYSTEM DC POWER SUPPLY (or equivalent)

Test Instruments: E4991A Impedance / Material Analyzer

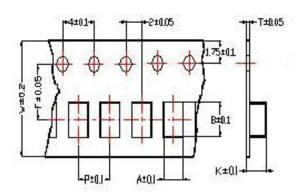




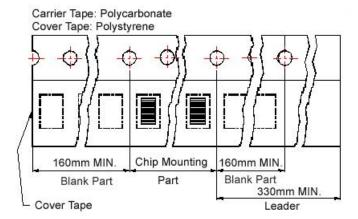
Molding Power Inductors - BDHH Series

Packaging Specifications

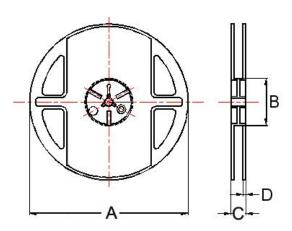
Tape Dimensions



Tape Material



Reel Dimensions



Dimensions in mm

TYPE	Tape Dimensions							Reel Dimensions				Quantity
TIPE	Α	В	Т	W	Р	F	K	Α	В	С	D	PCS / REEL
BDHH00201208	1.45	2.25	0.22	8	4	3.5	1.04	178	60	12	1.5	3000
BDHH00201608	1.80	2.35	0.23	8	4	3.5	0.85	178	60	12	1.5	3000
BDHH00252010	2.25	2.80	0.22	8	4	3.5	1.15	178	60	12	1.5	3000

