RTHC SERIES

High Attenuation Three-Phase Filter with Many Current Variations (Cube Type)



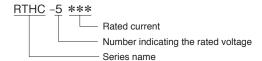
■ FEATURES

- 6 to 300A wide range lineup.
- Cube shape with L2 high attenuation .
- Small base and short connection width.
- Self-tightening screws and an open/close type cover make wiring work easier.
- Terminal block cover included for safety.

■ SAFETY STANDARDS

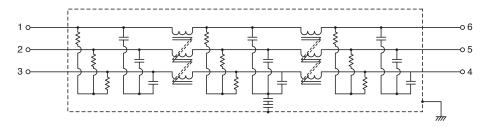
UL 1283 UL File No. E62388 (Up to 150A) EN60939-1/-2 (ENEC14) Licence Ref. No. SE/07115-4

■ PRODUCT IDENTIFICATION



■ CONFORMITY TO RoHS Directive

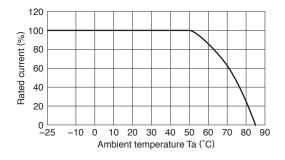
■ CIRCUIT DIAGRAM



■ ELECTRICAL CHARACTERISTICS

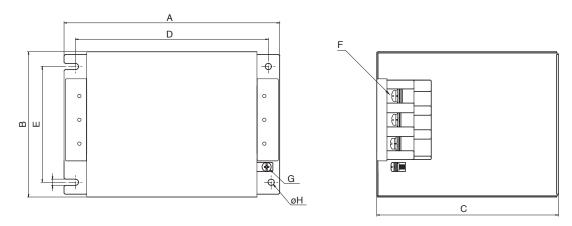
Part No.	Rated voltage (AC/DC)	Rated current (AC/DC)	Withstand voltage	Insulation resistance	Leakage current	Operating temperature range	With derating over	DC resistance (mΩ)	Attenuation frequency range (MHz)		Weight
									Common mode	Differential mode	(kg)
									at 25dB	at 25dB	
RTHC-5006		6A	- 60s - [Between line [D	100MΩ min. [DC.500V/ 1min]	2.5mA max. [250V/60Hz] 5mA max. [500V/60Hz]	-25 to +85°C	50°C	290 max.	0.1 to 10	0.2 to 30	0.80
RTHC-5010		10A						120 max.	0.1 to 10	0.2 to 30	0.82
RTHC-5020		20A						50 max.	0.1 to 10	0.2 to 30	1.20
RTHC-5030		30A						26 max.	0.2 to 10	0.2 to 30	1.20
RTHC-5040		40A						20 max.	0.2 to 10	0.2 to 30	2.26
RTHC-5050		50A						14 max.	0.2 to 10	0.2 to 30	2.26
RTHC-5060	500V	60A						10 max.	0.2 to 10	0.2 to 30	2.26
RTHC-5080		80A						10 max.	0.1 to 10	0.2 to 30	7.40
RTHC-5100		100A						8 max.	0.1 to 10	0.2 to 30	7.80
RTHC-5150		150A						6 max.	0.1 to 10	0.2 to 30	12.00
RTHC-5200		200A						4 max.	0.3 to 10	0.2 to 30	16.30
RTHC-5250		250A						3 max.	0.3 to 10	0.2 to 30	15.60
RTHC-5300		300A						2 max.	0.5 to 6	0.2 to 30	14.80

■ DERATING GRAPH

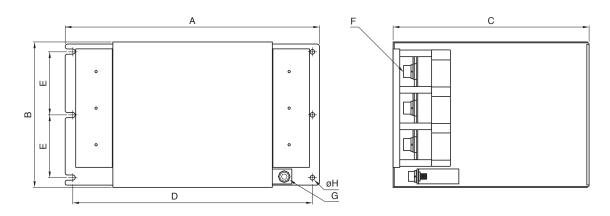


■ MECHANICAL

RTHC-5006/5010/5020/5030/5040/5050/5060/5080/5100/5150



RTHC-5200/5250/2300



Dimensions in mm

Part No.	Α	В	С	D	Е	F	G	φН	Recommended clamping torque		
RTHC-5006	145	95	120	130	78	M4	M4	4.5			
RTHC-5010	145										
RTHC-5020	160	105	135	145	85	M4	M4	4.5			
RTHC-5030	160								M4∶1.27N • m M5∶2.5N • m		
RTHC-5040		128	160	170	102	M5	M4	5.5			
RTHC-5050	190										
RTHC-5060									M6: 4.8N • m		
RTHC-5080	240	161	210	220 235	135 164	M8 M8	M6 M6	6.5 6.5	M8: 7.64N • m		
RTHC-5100	240								WIO - 7.04IN - III		
RTHC-5150	255	190	232						M10: 11.8N · m		
RTHC-5200											
RTHC-5250	340	195	262	320	84.5	M10	M8	6.5			
RTHC-5300											

■ ATTENUATION vs. FREQUENCY CHARACTERISTICS

